# Do We Really Know that the WTO Increases Trade?

Andrew K. Rose\*

Draft: August 16, 2002 Preliminary; Comments Welcome.

### **Executive Summary**

No.

#### **Abstract**

This paper estimates the effect on international trade of multilateral trade agreements: the World Trade Organization (WTO), its predecessor the Generalized Agreement on Tariffs and Trade (GATT), and the Generalized System of Preferences (GSP) extended from rich countries to developing countries. I use a standard "gravity" model of bilateral merchandise trade and a large panel data set covering over fifty years and 175 countries. Despite an extensive search, I am basically unable to find positive significant effects of GATT/WTO membership on trade. The GSP does seem to have a strong effect, and is associated with an approximate doubling of trade.

**Keywords**: empirical, bilateral, panel, gravity, GATT, GSP, international, multilateral, panel.

**JEL Classification Numbers**: F13, F15

**Contact**: Andrew K. Rose, Haas School of Business,

University of California, Berkeley, CA 94720-1900

Tel: (510) 642-6609 Fax: (510) 642-4700

E-mail: arose@haas.berkeley.edu

URL: http://faculty.haas.berkeley.edu/arose

\* B.T. Rocca Jr. Professor of International Business, Economic Analysis and Policy Group, Haas School of Business at the University of California, Berkeley, NBER Research Associate, and CEPR Research Fellow. I thank: Rob Feenstra, Jeff Frankel, Hans Genberg, Miriam Green, and Assaf Razin for comments and encouragement; and the HKMA and the MAS for hospitality. I was inspired by Asher Isaac and an EASE 13 paper by David Li and Changqi Wu. The data set and a current version of the paper are available at my website.

### 1: Heresy

Economists disagree about a lot, but not everything. Almost all of us think that international trade should be free. Accordingly, the multilateral organization charged with freeing trade – the World Trade Organization (WTO) – is probably the most popular international institution inside the profession, certainly compared with its obvious rivals, the IMF and the World Bank. This makes much of the furor over the WTO unfathomable to most of us. But should we – and the protestors – really care about the WTO at all? Do we really know that the WTO and its predecessor the General Agreement on Tariffs and Trade (GATT) have actually promoted trade?

Maybe not. While theory, casual empiricism, and strong statements abound, there is, to my knowledge, no compelling quantitative evidence showing that the GATT/WTO has actually encouraged trade. In this paper, I provide the first comprehensive empirical study of the effect of the postwar multilateral agreements on trade. It turns out that membership in the GATT/WTO is not associated with enhanced trade, once standard factors (such as the effect of income on trade) have been taken into account. Not all multilateral trade liberalizing institutions have been ineffectual; I find that the Generalized System of Preferences (GSP) extended from the North to developing countries approximately doubles trade. Thus the data and methodology clearly can deliver strong results. I conclude that we currently do not have strong empirical evidence that the GATT/WTO has systematically played a strong role in encouraging trade.

#### Plain Vanilla

To make my argument as persuasive as possible I use accepted techniques, a conventional empirical methodology, and two standard data sets. I also examine the sensitivity

of my results extensively. Thus, any interest in this paper lies solely in its results; by design, there is no other innovation.<sup>2</sup>

The next section of the paper provides motivation, while sections 3 and 4 present the methodology and data set respectively. A graphical event study of accession to the GATT/WTO is presented in section 5. The main results are discussed in section 6, followed by sensitivity analysis. The paper closes with a brief conclusion.

#### 2: A Person of Straw?

Does anyone believe that the multilateral trading system boosts trade? The WTO, for one. It states that its "overriding objective is to help trade flow smoothly, freely, fairly and predictably." And it believes that the system has been working. The WTO trumpeted the fiftieth anniversary of the multilateral trading system in 1998 affirming "... The achievements of the system are well worth celebrating. Since the General Agreement on Tariffs and Trade began operating from Geneva in 1948, world merchandise trade has increased 16 fold ... world trade now grows roughly three times faster than merchandise output ... this advance ranks among the great international economic achievements of the post-world war era ..." Further, "The past 50 years have seen an exceptional growth in world trade. Merchandise exports grew on average by 6% annually. Total trade in 2000 was 22-times the level of 1950. GATT and the WTO have helped to create a strong and prosperous trading system contributing to unprecedented growth." S

While some (mostly non-economists) might disagree with the view that trade *should* be freed by the multilateral system, it is hard to find dissent with the view that trade *has* been liberalized by the system. For instance, the *Economist* declared in 1999 "For five decades the world's multilateral trade-liberalising machinery ... has, in all likelihood, done more to attack

global poverty and advance living standards right across the planet than any other man-made device ... such is the power of trade." There are innumerable estimates of the effect of this or that GATT round on country x or industry y; all implicitly assume that the multilateral trading system matters.

### 3: Nerdy Stuff

Quantifying the effects of the multilateral system on trade seems a worthy objective. Luckily, it is also feasible.

To estimate the effect of multilateral trade agreements on international trade, I rely on the standard "gravity" model of bilateral trade, which explains (the natural logarithm of) trade with (the logs of) the distance between the countries and their joint income. I augment the basic gravity equation with a number of extra conditioning variables which affect trade, in order to account for as many extraneous factors as possible. These include: culture (e.g., whether a pair of countries share a common language), geography (e.g., whether none, one or both are landlocked), and history (e.g., whether one colonized the other). The idea is to control for as many "natural" causes of trade as possible. The search for effects of multilateral agreements is conducted in the residual.

For those unfamiliar with the gravity model, it is a completely conventional device used to estimate the effects of a variety of phenomena on international trade. Unusually for economics, it is also a successful model, in two senses. First, the estimated effects of distance and output (the traditional gravity effects) are sensible, economically and statistically significant, and reasonably consistent across studies. Second, the gravity model explains most of the

variation in international trade. That is, the model seems reliable and fits the data well. A fine track for this train.<sup>7</sup>

The exact specification of the gravity model used is:

$$\begin{split} ln(X_{ijt}) &= \beta_0 + \beta_1 lnD_{ij} + \beta_2 ln(Y_iY_j)_t + \beta_3 ln(Y_iY_j/Pop_iPop_j)_t + \beta_4 Lang_{ij} + \beta_5 Cont_{ij} \\ &+ \beta_6 Landl_{ij} + \beta_7 Island_{ij} + \beta_8 ln(Area_iArea_j) + \beta_9 ComCol_{ij} + \beta_{10} CurCol_{ijt} \\ &+ \beta_{11} Colony_{ij} + \beta_{12} ComNat_{ij} + \beta_{13} CU_{ijt} + \beta_{14} FTA_{ijt} + \Sigma_t \varphi_t T_t \\ &+ \gamma_1 Bothin_{ijt} + \gamma_2 Onein_{ijt} + \gamma_3 GSP_{ijt} + \epsilon_{ijt} \end{split}$$

where i and j denotes trading partners, t denotes time, and the variables are defined as:

- $X_{ijt}$  denotes the average value of real bilateral trade between i and j at time t,
- Y is real GDP,
- Pop is population,
- D is the distance between i and j,
- Lang is a binary "dummy" variable which is unity if i and j have a common language and zero otherwise,
- Cont is a binary variable which is unity if i and j share a land border,
- Landl is the number of landlocked countries in the country-pair (0, 1, or 2).
- Island is the number of island nations in the pair (0, 1, or 2),
- Area is the area of the country (in square kilometers),
- ComCol is a binary variable which is unity if i and j were ever colonies after 1945 with the same colonizer,
- CurCol is a binary variable which is unity if i and j are colonies at time t,
- Colony is a binary variable which is unity if i ever colonized j or *vice versa*,
- ComNat is a binary variable which is unity if i and j remained part of the same nation during the sample (e.g., France and Guadeloupe, or the UK and Bermuda),
- CU is a binary variable which is unity if i and j use the same currency at time t,

- FTA is a binary variable which is unity if i and j both belong to the same regional trade agreement,
- $\{T_t\}$  is a comprehensive set of time fixed effects,
- $\beta$  and  $\phi$  are vectors of nuisance coefficients,
- Bothin<sub>iit</sub> is a binary variable which is unity if both i and j are GATT/WEO members at t,
- Onein<sub>ijt</sub> is a binary variable which is unity if either i or j is a GATT/WEO member at t,
- GSP<sub>ijt</sub> is a binary variable which is unity if i was a GSP beneficiary of j or vice versa at t, and
- $\varepsilon_{ij}$  represents the omitted other influences on bilateral trade, assumed to be well behaved.

The parameters of interest to me are  $\gamma_1$ ,  $\gamma_2$ , and  $\gamma_3$ . The first coefficient is the most interesting; it measures the effect on international trade if both countries are GATT/WTO members. The second coefficient measures the trade effect if one country is a member and the other is not. If trade is *created* when both countries are in the GATT/WTO  $\gamma_1$  should be positive; if trade is *diverted* from non-members, then  $\gamma_2$  may be negative.<sup>8</sup> Of less interest to me is  $\gamma_3$ , which measures the effect of the GSP on trade.

I estimate the gravity model using ordinary least squares, computing standard errors which are robust to clustering by country-pairs. I also include a comprehensive set of year-specific "fixed" effects to account for such factors as the value of the dollar, the global business cycle, oil shocks, and so forth. Since the data set is a (country-pair x time) panel I also use "random effects" (GLS) and "fixed effects" ("within") estimators as robustness checks.

#### 4: Blah, blah, blah

The trade data for the regressand comes from the "Direction of Trade" (DoT) CD-ROM data set developed by the International Monetary Fund (IMF). It covers bilateral merchandise trade between 178 IMF trading entities between 1948 and 1999 (with gaps); a list of the countries is included in appendix 2. (Not all the trading entities are "countries" in the traditional

sense of the word; I use the word simply for convenience.) I include all countries for which the Fund provides data, so that almost all global trade is covered. Bilateral trade on FOB exports and CIF imports is recorded in American dollars; I deflate trade by the American CPI for all urban consumers (1982-1984=100; taken from www.freelunch.com). An average value of bilateral trade between a pair of countries is created by averaging all of the (four possible) measures potentially available (exports from i to j, imports into j from i, and so forth). It is well known that trade has grown quickly since the Second World War, and that is reflected in this data set. From 1948 through the end of the sample in 1999, global trade increased on average by over eight percent annually.

Population and real GDP data (in constant American dollars) have been obtained from standard sources: the Penn World Table, the World Bank's *World Development Indicators*, and the IMF's *International Financial Statistics*. <sup>10</sup>

I exploit the CIA's *World Factbook* for a number of country-specific variables. <sup>11</sup> These include: latitude and longitude, land area, landlocked and island status, physically contiguous neighbors, language, colonizers, and dates of independence. I use these to create great-circle distance and the other controls.

I add information on whether the pair of countries was involved in a currency union, using Glick-Rose (2002). <sup>12</sup> I obtain data from the World Trade Organization to create an indicator of regional trade agreements, and include: ASEAN, EEC/EC/EU; US-Israel FTA; NAFTA; CARICOM; PATCRA; ANZCERTA; CACM, SPARTECA, and Mercosur. <sup>13</sup> I initially assume that all RTAs have the same effect on trade, but relax this assumption below.

### **The Unusual Suspects**

To all this, I add the key variables of GATT/WTO membership. The website of the WTO provides dates for accession of its members to the GATT/WTO.<sup>14</sup> Thirty-two trading entities were either founding members (technically "contracting parties") of the GATT or were covered because of their relationship with a founding member (e.g., French Polynesia and Bermuda).<sup>15</sup> These countries began the sample in 1948 covered by the GATT, and include many countries of interest (e.g., Belgium, Brazil, Canada, India, the Netherlands, South Africa, the United Kingdom, and the United States).

After GATT's creation, outsiders joined over time. For instance, Italy and Sweden were among the nine countries that acceded in 1950, Germany joined in 1951 (along with Austria, Peru, and Turkey), and Japan joined in 1955. By 1960, 50 countries were covered by the GATT; by 1970 the number had risen to 90, and by 1990 to 112. As of July 2002, there were a total of 158 trading partners covered by the 144 members of the WTO; there were also a number (29) of WTO "observers" who are required to begin negotiations for WTO membership within five years (including Algeria, Andorra, Russia, and Saudi Arabia). In addition, a number of countries (e.g., Afghanistan, Iran, Iraq, Liberia, Libya, and Syria) are neither members nor observers of the WTO.

The GATT conducted eight "rounds" of multilateral trade negotiations before it was subsumed by the World Trade Organization (WTO) in 1995: Geneva (concluded in 1947); Annecy (1949); Torquay (1951); Geneva (1956); Dillon (1961); Kennedy (1967); Tokyo (1979); and Uruguay (1994). In most of my work I maintain the hypothesis that the effect of the GATT/WTO on trade does not vary over time, but again I examine the importance of this assumption below.

The last (and least important) coefficient of interest to me concerns the impact of the Generalized System of Preferences (GSP) on Trade. The UN publishes *Operation and Effects of the Generalized System of Preferences* at intervals; these booklets contain information on which countries extend trade concessions to which developing country beneficiaries under the GSP. I have obtained this pamphlet for 1974, 1979, and 1984 and use this information to construct bilateral time-varying GSP relationships. <sup>16</sup>

Descriptive statistics on the variables are available in appendix 1. It shows that the key GATT/WTO and GDP variables are not highly correlated with most of the gravity variables. The only exception is the GSP dummy, which is positively correlated with both real GDP variables, as one might expect (given that richer countries are those that extend the GSP concessions).

#### **5:** A Thousand Words

A preliminary look at the data leads one to believe that entry into the GATT/WTO has a strong positive effect on trade. Figure 1 is a set of graphical "event studies" which look at bilateral trade around the dates of GATT/WTO entry. The top left-hand diagram examines the natural logarithm of real bilateral trade in the five years before, during (marked by the vertical line), and after entry; it considers trade between a new entrant and non-members. The middle line (with circles) shows the mean level of trade, while the two other lines show a confidence interval of plus and minus two standard deviations. The diagram in the top right-hand corner is the analogue showing trade between a country joining the GATT/WTO and other members.

The two graphs deliver the same message. While trade is stagnant or even falling slightly in the five years before entry into the multilateral trade system, it seems to begin rising

coincident with entry and continue rising for at least five years. This increase in trade is both economically and statistically significant.

Nevertheless, it is important to note that the variable portrayed in the top pair of graphics is the unadjusted log of real trade. The graphics at the bottom of Figure 1 are analogues that plot the residual from the gravity equation of trade. That is, I regress the log of real trade on the gravity variables (with the exception of GATT/WTO and GSP membership) and plot the residuals, as before, around the time of GATT/WTO accession (more details on the regressions are provided below). The residuals are always insignificantly different from zero and do not rise significantly with entry into the GATT/WTO. That is, countries joining the GATT/WTO neither have significantly different trade from non-members, nor do they experience increases in trade, holding other factors constant.

# If It's Worth Saying Once

Figure 2 is an analogous event study which examines *aggregate* openness (that is, exports plus imports divided by GDP) instead of (the log of) *bilateral* trade. I use data from the Penn World Table mark 6, which covers the years from 1950 through 1998. During this period, 104 countries joined the GATT/WTO. Yet aggregate openness did not vary significantly from the five years preceding GATT/WTO entry through the five years after accession, as can be seen from the top left graphic in Figure 2. The other three diagrams in the figure are analogous event studies which plot the residuals once openness has been regressed on the natural logarithms of both real GDP and real GDP per capita. Since the data set is a panel with data for a number of countries and years, I show the residuals from: a) a standard regression; b) a regression which includes a comprehensive set of (49) year-specific fixed effects; and c) a regression which

includes (158) country-specific fixed effects. There is little evidence that GATT/WTO entry has a strong significant effect on the ratio of aggregate trade to GDP.

More evidence of the weak relationship between aggregate openness and GATT/WTO membership can be found in the appendix graphics A1 through A4. These are simple time-series plots of openness against time, for 98 countries that joined the GATT/WTO between 1950 and 1998 (the span of the PWT6 data set); entry into the GATT/WTO is marked by a vertical line. <sup>17</sup> It is possible to find cases where entry is followed by a gradual rise in openness (e.g., Argentina and Austria). But it is also possible to find cases where entry is followed by a fall in openness (e.g., Belize and Botswana), or where nothing much at all happens (e.g., Denmark and the Dominican Republic). <sup>18</sup>

### 6: The Sexy Part

The event studies of the previous section provide little evidence that membership in the GATT/WTO stimulates trade. But while the evidence is intriguing, it may not be completely persuasive. In this section I use standard regression analysis to isolate the effects of the multilateral trading system on trade. It turns out that using this extra econometric firepower delivers the same (non-)result.

Table 1 contains benchmark regression results. My default specification is the augmented gravity model, estimated with ordinary least squares, year fixed effects, and robust standard errors over the full sample. This specification (labeled "Default") appears at the extreme left of Table 1.

The good news is that the model works well. Countries that are farther apart trade less, while economically larger and richer countries trade more.<sup>19</sup> These traditional gravity effects are

not only large but economically sensible in size, highly statistically significant, and generally in line with estimates from the literature. Countries belonging to the same regional trade association trade more, as do countries sharing a money, language, or land border. Landlocked countries trade less, as do physically larger countries. A shared colonial history encourages trade. These effects are sensible and explain almost two-thirds of the variation in bilateral trade. Thus, the gravity equation seems to have done a good job in explaining most of the reasons why international trade varies across almost a quarter-million observations.

Above and beyond these gravity effects, does membership in the GATT/WTO have any substantial effect on trade? No. The dummy variables for one or both of the countries being GATT/WTO members both have small *negative* coefficients. Neither is statistically different from zero at conventional significance levels. No reasonable person believes that membership in the GATT or WTO actually reduces trade, so I prefer to interpret the negative coefficients as a mystery rather than an indictment. Still, by way of contrast, extension of the GSP from one country to another seems to have a large positive effect on trade. Since the regressand is the natural logarithm of real trade, the GSP is estimated to raise trade over one hundred percent (since exp(.86) -1 ~ 1.36)! That is, the data manifestly *can* yield positive effects.

The rest of Table 1 contains a set of robustness checks, presented in columns to the right of the table. The first perturbation drops all data from industrial countries. <sup>20</sup> The second uses only data after 1970. Finally, I add country-specific fixed effects to the benchmark equation at the extreme left of the table. <sup>21</sup> The key result – that membership in the GATT/WTP is associated with an economically and statistically insignificant increase in trade – seems robust. Indeed, six of the eight coefficients are actually negative (though usually insignificantly so). The *largest* 

coefficient in Table 1 indicates that a pair of countries both in the GATT traded only (exp(.15)-1°) 16% more than a pair of countries outside the GATT.

To summarize, I have been unable to find evidence that membership in the GATT/WTO has had a strong positive effect on international trade. But since the GSP *is* associated with an approximate doubling of trade, it seems that the data (rather than the methodology) are delivering the negative message. Some aspects of the multilateral trading system seem to matter; but not the obvious ones.

# 7: Raising Deflector Shields

Regressions can be run in a number of ways. If my results were the result of a peculiar or idiosyncratic methodology, they would be suspect. I now go to some pains to show that they are not particularly sensitive to reasonable perturbations in my methodology.

Table 1 pools data across years, as I exploit both time-series and cross-sectional variation in the data set. I present purely cross-sectional evidence in Table 2 (the time-series effect of accession to the GATT/WTO is implicit in Figure 1). In particular, I tabulate the estimates of  $\{\gamma_1, \gamma_2, \gamma_3\}$  when the gravity equation is estimated on individual years at five-year intervals. (The gravity regressors are of course included in the regression; they are simply not tabulated to avoid clutter.) It is certainly possible to find positive significant effects of GATT/WTO membership on trade, if one looks carefully; the data from the 1950s show positive and significant effects of GATT membership. However, these coefficients shrink in the 1960s with the large expansion of the GATT and turn negative in the 1970s. The effects are also small in the 1980s and unstable in the 1990s.

A different issue is whether the effects of GATT/WTO membership have varied over time. The GATT conducted eight multilateral rounds of trade liberalization; the conclusions of the rounds seem obvious break points. Accordingly, in Table 3 I split both  $\gamma_1$  and  $\gamma_2$  into eight pieces, one for each GATT round. Thus the top row of coefficients shows the effect of GATT membership for 1948 (that is, prior to the conclusion of the Annecy round); the second set shows the effect from the Annecy round through the period prior to the conclusion of the Torquay round, and so forth. There is clearly (statistically and economically) significant variation in the coefficients across trade rounds. Nevertheless, it is striking that the only economically large effects are estimated for the first one or two rounds, and most of these are statistically insignificant. Cognoscenti may prefer the fixed-effects estimation shown at the right of the table focus even more exclusively on time-series variation, since any features which are constant over time for a pair of countries (such as geography, culture, and history) are taken out. Yet even these "within" estimates are economically moderate, often insignificant and sometimes negative.

Do the effects of the system vary systematically by region or income class? The answer is yes ... but there is still little evidence that belonging to the GATT/WTO really matters. Table 4 repeats the default estimates of the key parameters in the top row, and then tabulates estimates for nine different cuts of the sample. I consider five different regional groupings and four different income groupings. Thus the "South Asia" row tabulates  $\{\gamma_1, \gamma_2, \gamma_3\}$  when the equation is estimated over observations which include at least one observation from a South Asian country. Analogous estimates for four other regions and four income groupings follow. The results are easy to summarize. The GSP estimates remain economically and statistically significant throughout; but GATT/WTO membership seems to have a negligible (often negative) effect.

The only exception is trade for South Asia, where the GATT/WTO effect is economically large but statistically marginal.

#### More for Dweebs

Further sensitivity analysis is presented in Table 5, which tabulates estimates of  $\{\gamma_1, \gamma_2, \gamma_3\}$  for sixteen slices of the sample. The first pair of experiments splits the pooled data set into halves by time. I next divide the sample by country groupings, and include only data for: a) industrial countries; b) non-African countries; c) countries outside Latin America and the Caribbean; d) non-OPEC countries; and e) observations which exclude regional trade agreements.<sup>23</sup> I then successively drop the poorest quarter of the data set (as gauged by real GDP per capita), and the smallest quarter of the data set (as gauged by total real GDP). Finally I report results for bilateral trade between each of the G-7 countries and the rest of the world.<sup>24</sup>

Only one of these perturbations has any important positive effect on the key coefficients. In particular, when I restrict the sample of countries to the industrial countries only, GATT/WTO membership has a somewhat important effect on trade. My estimate indicates that a pair of industrial GATT/WTO members trades about 60% (~exp(.47)-1) more than an otherwise-identical pair of non-members. This result is not of overwhelming statistical significance, and even its economic importance is less than dramatic.<sup>25</sup>

Having messed with the sample, I fiddle with the model in Table 6. First, I add quadratic gravity terms as nuisance variables, since some authors have found these terms important. Next I drop the set of year dummies. I also record the coefficients when each of the ten regional trade agreements is allowed to have its own separate effect on trade.<sup>26</sup> In a separate experiment I attempt to provide a sharper test for trade creation and diversion by adding a control for third-

country trade. In particular, I include (the log of) aggregate trade from either country to the rest of the world (excluding the bilateral trade between the pair).<sup>27</sup>

Another set of robustness checks concern the estimation technique. First, I re-estimate everything using five-year averages in place of annual observations. I then tabulate the results of panel estimators which treat country-pairs as both random- and fixed-effects (there are two sets of estimates; one without year effects, and another with year effects). I also employ the trendy "treatment" estimator developed by Heckman and co-authors. There are two sets of maximum likelihood estimates presented. The first compares trade when both countries are GATT/WTO members to the case where neither is; the second compares trade between non-members and the case where just one of the countries is a GATT/WTO member.<sup>28</sup> These estimates are of particular interest since small poor countries are less likely to trade and also less likely to be GATT/WTO members.<sup>29</sup> The treatment methodology attempts to correct for this selection bias, yet it delivers even more negative results. I then tabulate coefficients estimated from weighted least squares (using real GDP as weights), a robust median estimator, and a Tobit estimator (since trade cannot be negative).<sup>30</sup>

The final check in Table 6 is adding a lag of the dependent variable. While adding the lagged dependent variable has little effect on the primary coefficients of interest, it is highly significant with a coefficient of .81.<sup>31</sup> This leads one to suspect that dynamic effects may be important. After all, effective entry into the multilateral trading system may take time. Still, it is striking that none of the robustness checks of Table 6 deliver economically substantial effects of the GATT or WTO on trade.

I incorporate dynamics in a number of ways in Table 7. First, to the basic model I add in the extreme left, a set of dummy variables which are unity if either i or j entered the GATT/WTO five, ten, fifteen, or twenty years ago. The coefficients are positive and significant, possibly indicating a delayed effect of membership on trade. On the other hand, this may simply indicate highly persistent serially correlated disturbances. Indeed so; the Prais-Winsten estimates in the second column show small effects of the GATT/WTO both contemporaneously and (in the next column) including lags, so long as the (considerable) serial correlation is accounted for. The right-hand side of the table shows that the same results are true if one uses country-pair fixed effects estimators. Once autoregressive errors are incorporated, the effects of GATT/WTO membership are small both contemporaneously and after taking into account lags. It seems that dynamic considerations do not reveal an economically substantive role for the GATT/WTO.

### **Only for Geeks**

A few issues are worth addressing which are even more technical.

There is little *measurement error* with respect to the date of a country's formal accession to the GATT/WTO.<sup>32</sup> *Reverse causality* is not the problem that it ordinarily is in such exercises. Countries may join the WTO/GATT in order to increase trade, but that would tend to bias the key coefficients *upwards*. Still, both issues can in principle be handled with instrumental variable estimators ... so long as instrumental variables are available. The difficulty in practice is finding variables that are correlated with bilateral GATT/WTO membership. I have experimented with two sets of instrumental variables: 1) measures of democracy and polity, and 2) measures of freedom, civil rights and political rights.<sup>33</sup> I use the sets of instrumental variables a) both separately and together, b) on both the entire panel and on individual cross-sections, and c) in two different functional forms (the log of product of the countries' values, and the simple sum of the values). Still, results are poor. In particular, estimates of the key parameters are

implausibly large in absolute value, often negative, and statistically marginal. The issue is primarily poor fit in the first stage; my dummy variables for GATT/WTO membership are poorly correlated with the instrumental variables. Since this topic is only of academic interest, I relegate the results to Appendix 4; others may choose to pursue this further.

Missing data is a potential problem. There are two distinct issues: 1) missing trade data (since trade cannot be less than zero); and 2) missing regressor data, primarily GDP. The first issue has been the subject of more research, and has already been discussed. The second issue may be more important in practice; small poor countries typically have their trade recorded but are less likely to have national accounts data. Without GDP data, these observations are dropped from the regression analysis, seriously reducing the sample size in a non-random way.<sup>34</sup>

Econometrics has developed a number of techniques including various ways of interpolating or estimating missing data (e.g., Gourieroux and Monfort, 1981; surveys are provided by Griliches, 1986 and Little, 1992). These typically improve the efficiency of the parameters of interest, while sometimes introducing bias; my strategy of working with non-randomly selected data does not introduce bias so long as the selection is based on an independent variable (Wooldridge, 2000 p. 299). Given my interest in the points estimate I do not find these estimators compelling, but it seems a reasonable topic for future research.

I conclude that both my key findings are robust. Membership in the GATT/WTO seems not to have an economically or statistically significant effect on trade, while the GSP encourages trade.

### **Alright Already**

Is it possible to understand why economists have assumed that the GATT has been so important in encouraging trade? It is possible to shed a little light on the issue by stripping down the regression model. Table 8 contains the benchmark pooled results at the extreme left-hand side, taken directly from Table 1. I then drop the augmenting regressors in the next column (i.e., I set  $\beta_4$  -  $\beta_{14}$  to zero), leaving only a stripped-down gravity model. This barely alters the key coefficients (or the fit of the model). But if I drop the essential gravity variables – distance and output – from the model, I *can* estimate a highly significant positive effect of GATT/WTO membership on trade. In particular, the estimates show that a pair of members share 345% ("exp(1.24)) the level of trade of a pair of non-members. The difference between this huge effect and the small (negative) effect of the benchmark result is analogous to the difference between the substantial trend visible in the top part of Figure 1 and the negligible effect in the bottom of the same graphic. *Simply taking into account standard gravity effects essentially eradicates any large effect of the GATT/WTO on bilateral trade*.

This paper reports 81 sets of estimates of the parameters of interest, including 78 estimates of  $\gamma_1$ , the effect of GATT/WTO membership (by both countries) on trade. The mean estimate across these 78  $\gamma_1$  estimates is .05; the median is .02; 37 of the estimates are negative, while only four are greater than .69 (implying that GATT/WTO membership doubles trade), none reliably so. Fifty-seven (or 73%) of the associated t-statistics are insignificant at conventional confidence levels. My interpretation: the regression analysis is saying (albeit with the whisper associated with negative results) that there is little evidence that GATT/WTO membership has a substantial positive effect on trade.

#### 8: The Next Generation

I have estimated the effect of the multilateral system on trade in a number of ways.

Others may wish to boldly go further.

I have found little persuasive evidence that trade between GATT/WTO members and non-members is lower than might otherwise be expected. Instead  $\gamma_2$  is, on the whole, basically zero. The glass is half-full: it looks like there is not potentially harmful trade diversion. Cold comfort, given the dearth of indications of beneficial trade creation. Still, a more structural approach may bring sharper results.

De jure accession to the multilateral system may not be the same as de facto accession. Implicit accession may either lead formal accession (if countries wish to gain from freer trade before joining or ingratiate themselves with the GATT/WTO to smooth accession) or lag it (if implementing GATT/WTO rules takes time). I cannot currently quantify de jure accession, but others may be more able.

Do other parts of the multilateral international economic order matter? The most obvious question to ask is whether membership in the IMF affects my results. After all, the Fund was created in part to facilitate trade.<sup>39</sup> I added a pair of dummies for membership in the IMF, analogous to those used for GATT/WTO membership; the results are tabulated in the extreme right of Table 8.<sup>40</sup> Clearly controlling for IMF membership does not affect my conclusion. It is also interesting that membership in the Fund seems not to facilitate trade, at least on superficial examination. This may be a topic worth pursuing.<sup>41</sup>

All the work above has focused on total trade. It is possible that GATT/WTO accession has different effects on exports and imports. Alternatively, decomposing trade by industry may be interesting since the multilateral trade system has been less successful at liberalizing trade in e.g., agriculture, textiles. Investigating the impact of the multilateral system on trade in services

is also a potential subject for future work. The key issue here is data availability. The OECD has just released bilateral data, but it only covers 1999-2000 and even then basically only for rich countries.

Of course the most interesting issue that remains is *why* the GATT/WTO doesn't seem to have had much of an impact on trade. Personally, I don't know; I've limited myself to asking *whether* there the multilateral trade system has mattered, and the reasons for my negative finding are unclear.

### **Parting Shots**

Perhaps the GATT has not had much of an effect on trade ... but the WTO will. Perhaps. After all, the contracting parties to the *ad hoc* and provisional GATT signed legal documents about goods trade only to the extent that they were not inconsistent with pre-existing national legislation. Members of the WTO use a more wide-reaching permanent framework to resolve disputes about trade in goods, services, and intellectual property. Time will tell.

Perhaps the GATT and WTO have large effects on income or welfare but only through mechanisms other than trade. Perhaps. But if so, this seems like news to us all.

Why has trade grown faster than income, if not because of the GATT/WTO? Who knows? But there are plenty of other candidates. Higher rates of productivity in tradables, falling transport costs, regional trade associations, converging tastes, growing international liquidity, and changing endowments are all possibilities. But that's a different topic altogether.

My quantitative examination indicates that there is little reason to believe that the GATT/WTO has had a dramatic effect on trade. Once standard gravity effects have been taken into account, bilateral trade cannot be dependably linked to membership in the WTO or its

predecessor the GATT. Since the GSP and other gravity effects have economically and statistically significant influences, this negative finding does not seem to be the result of my methodology or data set, both of which are common. I conclude that it is surprisingly hard to demonstrate convincingly that the GATT and the WTO have encouraged trade. One should not conclude the GATT and WTO have not increased trade (although one wishes that it was easier to see this effect more clearly in the data). Rather, since common sense and conventional wisdom accord an important role to the GATT/WTO in creating trade, I prefer to view this negative result as an interesting mystery.

**Table 1: Benchmark Results** 

Table 1. Delici	Default 1	No	Post '70	With
	Default		Post 70	
		Industrial Countries		Country Effects
Both in	04	21	09	.15
GATT/WTO		(.07)	09 (.07)	(.05)
One in	(.05)			.05
GATT/WTO	06	20	09	
	(.05)	(.06)	(.07)	(.04)
GSP	.86	.03	.84	.70
Т	(.03)	(.10)	(.03)	(.03)
Log	-1.13 (.02)	-1.23	-1.23 (.02)	-1.32
Distance	\ /	(.03)	\ /	(.02)
Log product	.92	.96	.95	.16
Real GDP	(.01)	(.02)	(.01)	(.05)
Log product	.32	.20	.32	.54
Real GDP p/c	(.01)	(.02)	(.02)	(.05)
Regional	1.03	1.51	.91	.82
FTA	(.11)	(.16)	(.13)	(.14)
Currency	1.13	1.00	1.25	1.20
Union	(.12)	(.15)	(.15)	(.12)
Common	.32	.10	.36	.27
Language	(.04)	(.06)	(.04)	(.04)
Land	.52	.73	.68	.27
Border	(.11)	(.12)	(.12)	(.11)
Number	27	28	31	-1.55
Landlocked	(.03)	(.05)	(.03)	(.32)
Number	.06	14	.05	87
Islands	(.04)	(.06)	(.04)	(.19)
Log product	10	17	10	.39
Land Area	(.01)	(.01)	(.01)	(.03)
Common	.58	.73	.52	.60
Colonizer	(.07)	(.07)	(.07)	(.06)
Currently	1.07		1.12	.71
Colonized	(.23)		(.40)	(.26)
Ever	1.17	43	1.29	1.27
Colony	(.12)	(.57)	(.12)	(.11)
Common	02		34	.33
Country	(1.08)		(1.04)	(.58)
Observations	234,597	114,615	183,328	234,597
$\mathbb{R}^2$	.65	.47	.65	.70
RMSE	1.98	2.36	2.10	1.82
Regressand: log re	al trada			

Regressand: log real trade.

OLS with year effects (intercepts not reported).

Robust standard errors (clustering by country-pairs) in parentheses.

**Table 2: Cross-Sectional Analysis** 

Table 2. Closs-Section			
	Both in	One in	GSP
	GATT/WTO	GATT/WTO	
1950	.59	.21	
	(.12)	(.09)	
1955	.64	.30	
	(.11)	(.09)	
1960	.40	.07	
	(.10)	(.07)	
1965	.23	.13	
	(.07)	(.07)	
1970	15	04	.40
	(.10)	(.10)	(.23)
1975	33	16	.92
	(.11)	(.11)	(.05)
1980	09	.02	.89
	(.11)	(.11)	(.05)
1985	.17	.15	.81
	(.15)	(.16)	(.06)
1990	.58	.43	.77
	(.20)	(.21)	(.05)
1995	49	65	.59
	(.21)	(.21)	(.05)

Regressand: log real trade.

OLS with intercept not reported.

Robust standard errors in parentheses.

Regressors included but with unrecorded coefficients: regional FTA; currency union; log distance; log product real GDP; log product real GDP p/c; common language; land border; number landlocked; number islands; log product land area; common colonizer; currently colonized; ever colony; and common country.

Table 3: Allowing the Effects to vary over GATT rounds

	OLS, Year	OLS, Year	Fixed Country-	Fixed Country-	
	<b>Effects</b>	Effects	Pair Effects	Pair Effects	
GATT Regime	Both in	One in	Both in	One in	
S	GATT/WTO	GATT/WTO	GATT/WTO	GATT/WTO	
Before Annecy	1.16	.43	.77	.08	
Round (1949)	(.62)	(.56)	(.35)	(.25)	
Annecy to	.26	.14	.34	.11	
Torquay Round (1951)	(.12)	(.09)	(.09)	(.06)	
Torquay to	.13	.14	.35	.14	
Geneva Round (1956)	(.10)	(.09)	(.04)	(.03)	
Torquay to	02	.04	.24	.10	
Dillon Round (1961)	(.09)	(.07)	(.04)	(.03)	
Dillon to	09	05	.27	.11	
Kennedy Round (1967)	(.06)	(.06)	(.03)	(.02)	
Kennedy to	14	05	.06	.04	
Tokyo Round (1979)	(.07)	(.07)	(.02)	(.02)	
Tokyo to	.19	.06	07	09	
Uruguay Round (1994)	(.09)	(.09)	(.02)	(.02)	
After Uruguay	85	80	.18	.14	
Round	(.12)	(.12)	(.02)	(.03)	

Regressand: log real trade.

OLS with year effects, robust standard errors (clustering by country-pairs) in parentheses; or fixed effects. Regressors not recorded: GSP; regional FTA; currency union; log distance; log product real GDP; log product real GDP p/c; common language; land border; number landlocked; number islands; log product land area; common colonizer; currently colonized; ever colony; and common country; intercepts.

Table 4: Allowing the Effects to vary by Region and Income Class

Tuble Willowing the	Both in	One in	GSP
	GATT/WTO	GATT/WTO	351
Default	04	06	.86
	(.05)	(.05)	(.03)
South Asia	.93	.67	.86
	(.40)	(.39)	(.11)
East Asia	.04	11	.65
	(.12)	(.10)	(.10)
Sub-Saharan Africa	29	28	.98
	(.10)	(.09)	(.06)
Middle-East or North	16	01	1.05
Africa	(.12)	(.08)	(.09)
Latin America or	.10	.13	.93
Caribbean	(.08)	(.07)	(.06)
High Income	26	20	.48
	(.09)	(.08)	(.04)
Middle Income	05	02	.94
	(.06)	(.05)	(.04)
Low Income	38	37	1.11
	(.08)	(.08)	(.05)
Least Developed	34	21	1.11
_	(.11)	(.10)	(.07)

Regressand: log real trade. OLS with year effects (intercepts not reported).

Robust standard errors (clustering by country-pairs) in parentheses.

Regressors not recorded: regional FTA; currency union; log distance; log product real GDP; log product real GDP p/c; common language; land border; number landlocked; number islands; log product land area; common colonizer; currently colonized; ever colony; and common country.

**Table 5: Sample Sensitivity Analysis** 

Table 3. Sample Sensit	Both in	One in	GSP
	GATT/WTO	GATT/WTO	GSI
Data before 1980	.01	.01	.88
Data before 1900	(.05)	(.05)	(.04)
Data after 1979	04	08	.81
Data after 1979	(.08)	(.08)	(.04)
Only Industrial	.47	.19	39
Countries	(.22)	(.22)	(.09)
No African	06	07	.71
No African Countries	06 (.07)		
		(.06) 15	(.04) .64
No Latin or Caribbean countries	10 ( 07)		
	(.07)	(.06)	(.04)
No OPEC	17	17	.80
Countries	(.06)	(.06)	(.03)
No RTA	05	07	.85
Observations	(.05)	(.05)	(.03)
Without Poorest Quartile	.15	.14	.74
of real GDP p/c	(.07)	(.06)	(.03)
Without Smallest	.21	.16	.68
Quartile of real GDP	(.06)	(.06)	(.03)
Only Canadian	01		.31
Observations	(.13)		(.15)
Only American	.06		.28
Observations	(.11)		(.14)
Only British	.16		22
Observations	(.10)		(.12)
Only French	.21		.20
Observations	(.09)		(.13)
Only Italian	.02		.10
Observations	(.10)		(.13)
Only German	16	20	16
Observations	(.26)	(.23)	(.13)
Only Japanese	39	40	.32
Observations	(.36)	(.31)	(.15)

Regressand: log real trade. OLS with year effects (intercepts not reported) unless noted.

Robust standard errors (clustering by country-pairs) in parentheses.

Regressors not recorded: regional FTA; currency union; log distance; log product real GDP; log product real GDP p/c; common language; land border; number landlocked; number islands; log product land area; common colonizer; currently colonized; ever colony; and common country.

**Table 6: Estimation Sensitivity Analysis** 

Table 6. Estimation Sensiti	Both in	One in	GSP
	GATT/WTO	GATT/WTO	
With Quadratic	02	02	.87
Gravity terms	(.05)	(.05)	(.03)
Without Year Effects	53	33	.47
	(.06)	(.05)	(.03)
Dis-aggregated Regional	03	06	.83
Trade Agreements	(.05)	(.05)	(.03)
Controlling for Aggregate	08	16	.51
Third-Country Trade	(.05)	(.05)	(.03)
5-yr averages	07	07	.89
	(.06)	(.05)	(.03)
Random Effects (GLS)	07	06	.04
Es timator	(.02)	(.02)	(.01)
Fixed Effects (Within)	.15	.05	.11
Estimator	(.02)	(.02)	(.01)
Random Effects (GLS)	.11	.03	.31
Estimator with Years	(.02)	(.02)	(.01)
Fixed Effects (Within)	.13	.06	.18
Estimator with Years	(.02)	(.02)	(.01)
Treatment MLE : Both	20		.74
members vs. neither	(.07)		(.04)
Treatment MLE : One		26	1.21
member vs. neither		(.07)	(.05)
Median	51	30	.26
Regression	(.02)	(.02)	(.01)
Weighted	03	05	.84
Least Squares	(.05)	(.05)	(.03)
Tobit	64	40	.58
	(.02)	(.02)	(.01)
With Lagged	03	01	.10
Dependent Variable	(.01)	(.01)	(.01)

Regressand: log real trade. OLS with year effects (intercepts not reported) unless noted.

Robust standard errors (clustering by country-pairs) in parentheses.

Regressors not recorded: regional FTA; currency union; log distance; log product real GDP; log product real GDP p/c; common language; land border; number landlocked; number islands; log product land area; common colonizer; currently colonized; ever colony; and common country.

**Table 7: Dynamic Analysis** 

Estimator	OLS	Prais-	Prais-	Fixed	Fixed	Fixed
		Winsten	Winsten	<b>Effects</b>	Effects	<b>Effects</b>
Autocorrelation		.83	.83		.66	.66
Coefficient						
Both in GATT/WTO	07	.09	.09	.12	.03	.13
	(.05)	(.03)	(.04)	(.02)	(.03)	(.03)
One in GATT/WTO	06	.03	.03	.06	00	.04
	(.05)	(.03)	(.03)	(.02)	(.03)	(.02)
Accession	.22		.00	02		02
5 years ago	(.03)		(.01)	(.02)		(.02)
Accession	.43		.04	.09		.04
10 years ago	(.03)		(.01)	(.03)		(.02)
Accession	.47		.01	.10		.01
15 years ago	(.03)		(.01)	(.03)		(.02)
Accession	.66		.04	.20		.05
20 years ago	(.03)		(.01)	(.03)		(.02)

Regressand: log real trade.

Standard errors in parentheses (robust for OLS and Prais-Winsten).

Regressors included but with unrecorded coefficients: regional FTA; currency union; log distance; log product real GDP; log product real GDP p/c; common language; land border; number landlocked; number islands; log product land area; common colonizer; currently colonized; ever colony; common country; year effects.

**Table 8: Perturbations of the Gravity Model** 

Tuble of Tertu		ine Gravii		1	ı	1
Both in	04	.14	1.23			.01
GATT/WTO	(.05)	(.05)	(.08)			(.05)
One in	06	02	.46			02
GATT/WTO	(.05)	(.05)	(.07)			(.05)
GSP	.86	.74	2.17	.86	.89	.85
	(.03)	(.03)	(.07)	(.03)	(.03)	(.03)
Neither in				.05		
GATT/WTO				(.05)		
1 Founder					.22	
of GATT					(.04)	
2 Founders					.46	
of GATT					(.10)	
Min. Years					.001	
In GATT/WTO					(.001)	
Max. Years					007	
In GATT/WTO					(.002)	
Both in					(1002)	58
IMF						(.10)
One in						36
IMF						(.10)
Log	-1.13	-1.27		-1.13	-1.14	-1.13
Distance	(.02)	(.02)		(.02)	(.02)	(.02)
Log product	.92	.79		.92	.91	.92
Real GDP	(.01)	(.01)		(.01)	(.01)	(.01)
Log product	.32	.45		.32	.32	.32
Real GDP p/c	(.01)	(.01)		(.01)	(.01)	(.01)
Regional	1.03	(.01)		1.03	1.01	1.04
FTA	(.11)			(.11)	(.12)	(.11)
Currency	1.13			1.13	1.12	1.13
Union	(.12)			(.12)	(.12)	(.12)
Common	.32			.32	.29	.32
Language	(.04)			(.04)	(.04)	(.04)
Language	.52			.52	.52	.53
Border	(.11)			(.11)	(.11)	(.11)
Number	27			27	27	30
Landlocked	(.03)			(.03)	(.03)	(.03)
Number	.06			.06	.02	.05
Islands	(.04)			(.04)	(.04)	(.04)
Log product	10			10	10	09
Log product Land Area	(.01)			(.01)	(.01)	(.01)
Common	.58			.58	.57	.59
Colonizer	(.07)			(.07)	(.07)	(.07)
Currently	1.07			1.07	.85	.92
Colonized	(.23)			(.23)	(.25)	(.23)
Ever	1.17			1.17	1.11	1.17
Colony	(.12)			(.12)	(.12)	(.12)
Common	02			02	08	.15
Country	(1.09)			(1.09)	(1.10)	(1.08)
	.65	.63	.12	.65	.65	.65
RMSE	1.98	2.04	3.13	1.98	1.98	1.98

Regressand: log real trade. OLS with year effects (intercepts not reported). 234,597 observations. Robust standard errors (clustering by country-pairs) in parentheses.



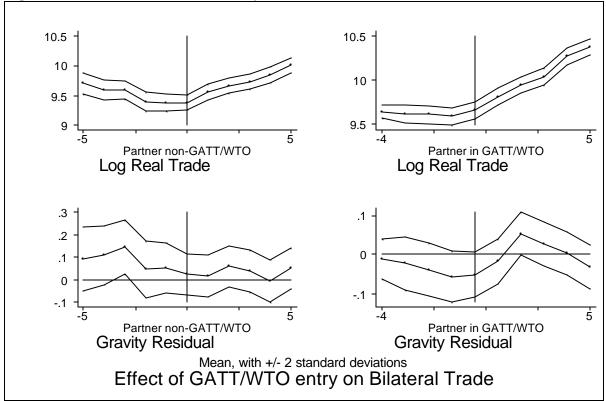
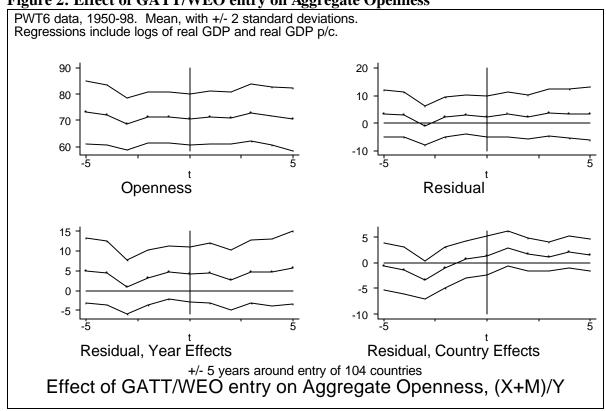


Figure 2: Effect of GATT/WEO entry on Aggregate Openness



**Appendix 1: Descriptive Statistics** 

Appendix 1. Descriptive			ı		
	Mean	Standard	Correlation	Correlation	Correlation
		Deviation	with Both in	with One in	with GSP
		_ 0	GATT/WEO	GATT/WEO	
Y D 155 1	10.07	2.24			2.1
Log Real Trade	10.07	3.34	.12	08	.24
Both in GATT/WTO	.49	.50	1.	84	.16
One in GATT/WTO	.42	.49	84	1.	06
GSP	.23	.42	.16	06	1.
Regional FTA	.01	.11	.04	05	05
Currency Union	.01	.12	.04	04	06
Log Distance	8.16	.81	.04	.02	.14
Log product Real GDP	47.88	2.68	.19	10	.27
Log product Real GDP p/c	16.04	1.50	.13	05	.35
Common Language	.22	.42	.04	07	06
Land Border	.03	.17	02	02	09
Number Landlocked	.25	.47	.01	01	.03
Number Islands	.34	.54	.04	01	.00
Log product Land Area	24.21	3.28	02	.02	.03
Common Colonizer	.10	.30	.02	03	18
Currently Colonized	.002	.04	.04	04	01
Ever Colony	.02	.14	.04	03	.08
Common Country	.0003	.02	.02	01	00

<sup>234,597</sup> observations.

# **Appendix 2: Trading Entities in Sample**

Albania Ghana Panama

Papua N. Guinea Algeria Greece Angola Grenada Paraguay

Antigua and Barbuda Guatemala Peru Argentina Guinea Philippines Armenia Guinea-Bissau Poland Australia Guvana Portugal Austria Haiti Qatar Azerbaijan Honduras Reunion Bahamas Hong Kong Romania Bahrain Hungary Russia Bangladesh Iceland Rwanda Barbados India Samoa

Belarus Indonesia Sao Tome & Principe

Belgium Saudi Arabia Iran Iraq Belize Senegal Benin Ireland Sevchelles Bermuda Israel Sierra Leone Bhutan Italy Singapore Bolivia Jamaica Slovak Republic Botswana Japan Slovenia Brazil Jordan Solomon Islands Bulgaria Kazakhstan Somalia Burkina Faso Kenya South Africa Burma(Myanmar) Kiribati Spain Burundi Korea, South (R) Sri Lanka Cambodia St. Kitts & Nevis Kuwait

Cameroon Kyrgyz Republic St. Lucia

Canada Lao People's Dem. Rep. St. Vincent & Gren. Cape Verde Latvia Sudan Central African Rep. Lebanon Suriname Chad Lesotho Swaziland Chile Liberia Sweden China Libya Switzerland Colombia Lithuania Svria Comoros Luxembourg **Tajikistan** Congo, Dem. Rep. of (Zaire) Macedonia Tanzania Thailand Congo, Rep. of Madagascar Costa Rica Malawi Togo

Cote D'Ivoire (Ivory Coast) Malaysia Tonga Croatia Maldives Trinidad & Tobago

Mali Cyprus Tunisia Czech Republic Malta Turkev Denmark Mauritania Turkmenistan Djibouti Mauritius Uganda Dominica Mexico Ukraine

Dominican Rep. United Arab Emirates Moldova Ecuador Mongolia United Kingdom Egypt Morocco United States El Salvador Mozambique Uruguay Uzbekistan Equatorial Guinea Namibia Estonia Nepal Vanuatu Ethiopia Netherlands Venezuela New Zealand Fiji Vietnam

Finland Yemen, Republic of Nicaragua

France Niger Yugoslavia, Socialist Fed. Rep. of

32

Gabon Nigeria Zambia Gambia Norway Zimbabwe Georgia Oman

Pakistan

Germany

**Appendix 3: Aggregate Openness and the GATT/WTO** 

	00 0	
Member of	-6.0	-0.2
GATT/WTO	(1.2)	(0.9)
Log Real GDP		9.6
per capita		(0.6)
Log population		-12.5
		(0.2)
Observations	5372	5330
$\mathbb{R}^2$	.08	.40
RMSE	43.2	34.8

Regressand: ratio of exports plus imports to GDP. Data from PWT6; 158 countries, 1950-1998. OLS with year effects (intercepts not reported). Robust standard errors in parentheses.

**Appendix 4: Instrumental Variable Estimates of the GATT/WTO Effect** 

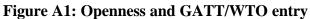
1- <b>PP</b> 0-1-0-1			IV Estimate	IV Es timate	$\mathbb{R}^2$ from	R <sup>2</sup> from
			g	g	First-Stage	First-Stage
	Functional	Instrumental	Both in	One in	Both in	One in
	Form of IVs	Variables	GATT/WTO	GATT/WTO	GATT/WTO	GATT/WTO
Whole	Log product	1: Democracy, Polity	8.3	13.8	.18	.08
Sample			(3.4)	(6.2)		
Whole	Log product	2: Freedom, Civil,	-11.0	-19.2	.14	.07
Sample		Political Rights	(5.0)	(7.8)		
Whole	Log product	1 + 2 (Dem'y, Pol'y,	-15.8	-25.8	.18	.09
Sample		Free., Civil, Pol'l)	(8.0)	(12.3)		
Whole	Sum	1: Democracy, Polity	9.1	15.4	.17	.07
Sample			(5.3)	(9.8)		
Whole	Sum	2: Freedom, Civil,	-6.8	-12.0	.14	.07
Sample		Political Rights	(2.8)	(4.1)		
Whole	Sum	1 + 2 (Dem'y, Pol'y,	-7.2	-12.2	.17	.09
Sample		Free., Civil, Pol'l)	(2.9)	(4.3)		
1950	Log products	1: Democracy, Polity	3.1	11.6	.26	.03
			(3.5)	(28)		
1960	Log products	1: Democracy, Polity	53.	-150	.21	.03
			(2000)	(6,000)		
1970	Log products	1: Democracy, Polity	1.1	4	.10	.03
			(4.9)	(9.9)		
1980	Log products	1: Democracy, Polity	-42	-70	.16	.06
			(300)	(500)		
1990	Log products	1: Democracy, Polity	-800	-12,000	.17	.10
			(50,000)	(75,000)		

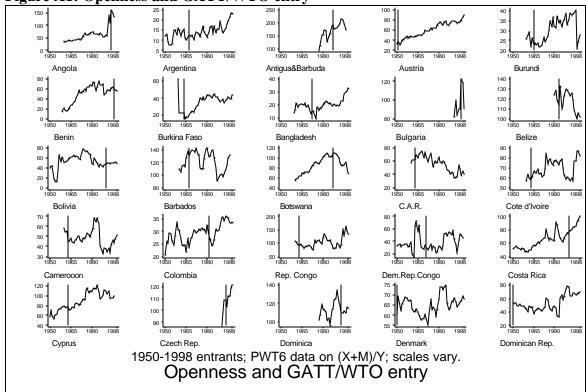
Regressand: log real trade.

IV: robust standard errors (clustering by country-pairs) in parentheses.

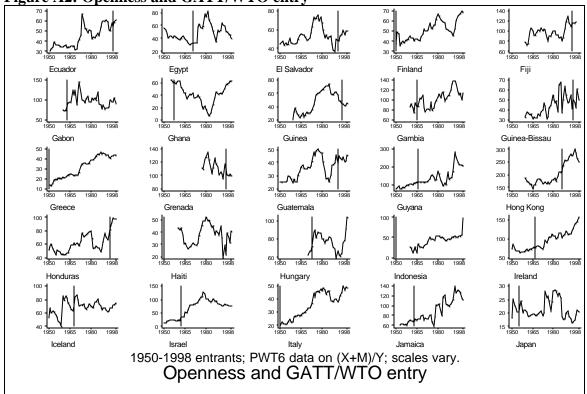
Instrumental variables: Set 1: log product (sum) of two countries': a) democracy, and b) polity scores. Set 2: log product (sum) of two countries'; a) political rights; b) civil rights; c) freedomscores.

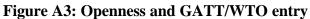
Regressors not recorded: GSP; regional FTA; currency union; log distance; log product real GDP; log product real GDP p/c; common language; land border; number landlocked; number islands; log product land area; common colonizer; currently colonized; ever colony; and common country; year intercepts.

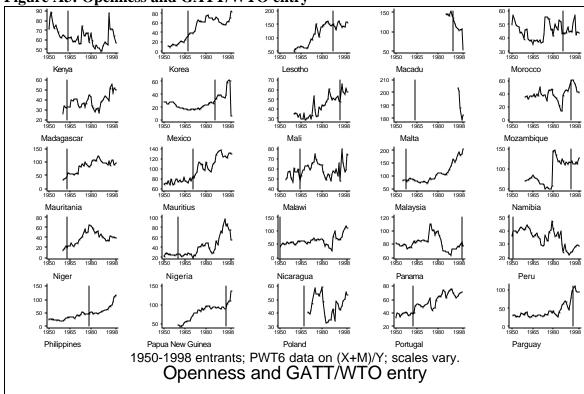


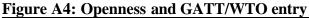


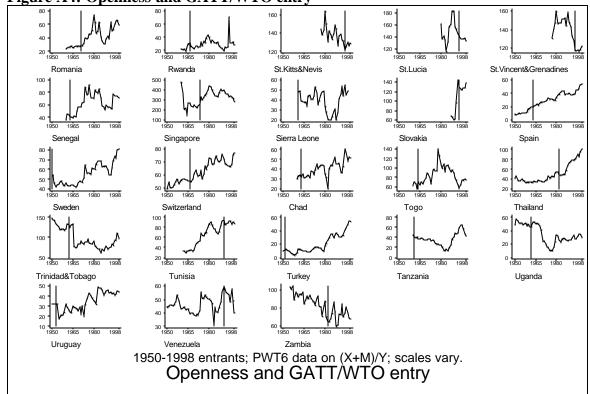












#### References

Alston, Richard M., J.R. Kearl, and Michael B. Vaughan (1992) "Is there a Consensus Among Economists in the 1990s?" *American Economic Review* 82-2, 203-209.

Anderson, James and Eric van Wincoop (2002) "Gravity with Gravitas: A Solution to the Border Puzzle" forthcoming *American Economic Review*.

Deardorff, Alan V. (1998) "Determinants of Bilateral Trade: Does Gravity Work in a Neoclassical World?" in *The Regionalization of the World Economy* (ed.: Jeffrey A. Frankel), Chicago: University Press.

Frankel, Jeffrey A. (1997) Regional *Trading Blocs in the World Economic System IIE*, Washington.

Glick, Reuven and Andrew K. Rose (2002) "Does a Currency Union affect Trade? The Time-Series Evidence" *European Economic Review*.

Gourieroux, Christian and Alain Monfort (1981) "On the Problem of Missing Data in Linear Models" *Review of Economic Studies* XLVIII, 579-586.

Griliches, Zvi (1986) "Economic Data Issues" in *Handbook of Econometrics* (vol. III, edited by Z. Griliches and M.D. Intriligator), Elsevier Science, Amsterdam, pp.1485-1495.

Kearl, J.R., Clayne L. Pope, Gordon C. Whiting, and Larry T. Wimmer (1979) "A Confusion of Economists?" *American Economic Review* 69-2, 28-37.

Little, Roderick J.A. (1992) "Regression with Missing X's: A Review" *Journal of the American Statistical Association* 87-420, 1227-1237.

United Nations, Operation and Effects of the Generalized System of Preferences, various issues.

Wooldridge, Jeffrey M. (2002) Introductory Econometrics, South-Western, New York.

#### **Endnotes**

- <sup>1</sup> Kearl et. al. (1979, p. 30) show that 97% of economists surveyed in 1976 agreed (generally or with provisions) that "Tariffs and import quotas reduce general economic welfare." Alston et. al. (1992, p. 204) show that 93% agreed with this statement in 1990.
- <sup>2</sup> For the record; I am a mainstream economist with no anti-trade or anti-WTO agenda. Ask my colleagues if you don't believe me.
- <sup>3</sup> Taken from http://www.wto.org/wto/english/thewto\_e/whatis\_e/inbrief\_e/inbr02\_e.htm
- <sup>4</sup> Press brief available at http://www.wto.org/wto/english/thewto\_e/minist\_e/min96\_e/chrono.htm
- Taken from http://www.wto.org/english/thewto\_e/whatis\_e/inbrief\_e/inbr01\_e.htm Alternatively, the WTO at http://www.wto.org/english/the wto\_e/whatis\_e/tif\_e/fact4\_e.htm states "GATT was provisional with a limited field of action, but its success over 47 years in promoting and securing the liberalization of much of world trade is incontestable. Continual reductions in tariffs alone helped spur very high rates of world trade growth ..." Finally, the agreement establishing the WTO states that its objective is "... expanding the production of and trade in goods and services, ... by entering into reciprocal and mutually advantageous arrangements directed to the substantial reduction of tariffs and other barriers to trade ...", available at http://www.wto.org/english/docs\_e/legal\_e/04-wto.pdf
- <sup>6</sup> Economist. December 2, 1999.
- <sup>7</sup> One recent empirical reference is Frankel (1997). Theoretical discussions can be found in Deardorff (1998) and Anderson and van Wincoop (2002).
- <sup>8</sup> One of GATT's most important principles was *nondiscrimination*, embodied in both the obligation to provide *national treatment* to imports and the extension of unconditional *most favored nation* (MFN) status to other members (exceptions to MFN were permissible through e.g., the GSP and regional trade agreements). While members sometimes extended MFN to non-members, they were under no obligation to do so.
- <sup>9</sup> Though I am forced to drop observations from the regression analysis if they have no usable data for e.g., output.
- I use the Glick-Rose data set practice (and indeed their data set through 1997); wherever possible, I use "World Development Indicators" data (taken from the World Bank's WDI 2000 CD-ROM except for 1998-99 which is taken from WDI 2002). When the data are unavailable from the World Bank, I fill in missing observations with comparables from the Penn World Table Mark 5.6, and (when all else fails), from the IMF's "International Financial Statistics" (converting national currency GDP figures into dollars at the current dollar exchange rate). The series have been checked and corrected for errors.
- <sup>11</sup> Available at http://www.odci.gov/cia/publications/factbook/index.html
- "Currency union" means essentially that money was interchangeable between the two countries at a 1:1 par for an extended period of time, so that there was no need to convert prices. The basic source for currency union data is the IMF's Schedule of Par Values and issues of the IMF's Annual Report on Exchange Rate Arrangements and Exchange Restrictions. I supplement this with information from annual copies of The Statesman's Yearbook.
- Available at http://www.wto.org/english/tratop\_e/region\_e/region\_e.htm
- Available at http://www.wto.org/english/thewto\_e/gattmem\_e.htm
- <sup>15</sup> Both the GATT and the WTO allow independent customs territories to join; for instance, Hong Kong joined the GATT in 1986 and Macao in 1991.
- Most countries (e.g., those in the EEC, Austria, Finland, Japan, Norway, Sweden, and Switzerland) began to extend GSP concessions in 1971, though there were exceptions. The USSR began to extend GSP preferences in 1965; Australia in 1966; Bulgaria, Czechoslovakia, Hungary, and New Zealand in 1972; Canada in 1974; and Poland and the US in 1976. Unfortunately, I do not have information on bilateral GSP concessions on an annual basis, and Stefano Inama at UNCTAD has informed me that no such data set currently exists. I therefore construct the variable by extending 1974 GSP preferences back to the original extension of the GSP, and forward to 1976; I extend 1979 preferences to cover the period from 1977 through 1981; and the 1984 preferences are used to cover the period from 1982 through the end of the sample (adding the entrants into the EC/EU as they joined).

  17 I omit plots for six countries which lack time-series PWT6 data: Bahrain, Djibouti, Kuwait, Mongolia, Qatar, and
- <sup>17</sup> I omit plots for six countries which lack time-series PWT6 data: Bahrain, Djibouti, Kuwait, Mongolia, Qatar, and Swaziland.
- <sup>18</sup> In the absence of a better model for aggregate openness, I stick to the bilateral gravity model for my regression analysis below. Still, a simple regression of aggregate openness on GATT/WTO membership delivers negative results, as shown in Appendix 3.
- <sup>19</sup> It is worth noting that the coefficients for GDP and GDP per capita sum to more than one, so that an increase in GDP per capita holding population constant will raise trade more than proportionately.

<sup>26</sup> It is worth highlighting the fact that regional trade associations seem typically to have a much larger effect than the multilateral GATT/WTO system; nine of the ten RTAs have point estimates greater than .7 (all are statistically significant), indicating that trade at least doubles with me mbership. Curiously, the outlier is the EEC/EC/EU.

Adding interactions between the gravity regressors and my key GATT/WTO dummy variable does not change

35 I exclude those in the appendices.

<sup>&</sup>lt;sup>20</sup> I follow the IMF in defining countries as "industrial" if they have an IFS country code less than 200. No, the GSP coefficient is not a mistake; some (non-industrial) Eastern European countries extended GSP preferences.

This is a potentially important check, given the results of Anderson and van Wincoop (2002).

<sup>&</sup>lt;sup>22</sup> Dummy variables for regional (e.g., South Asia) and income (e.g., Low Income) groupings were created using the lists in the World Bank's World Development Indicators CD-ROM.

<sup>&</sup>lt;sup>23</sup> Industrial countries are again defined as those with IFS country codes of less than 200; some of these countries received GSP preferences.

<sup>&</sup>lt;sup>24</sup> Canada, France, the UK and the USA were founding GATT members, while there is no Italian data before its GATT entry in 1950. Thus  $\gamma_1$  and  $\gamma_2$  can both be estimated only for Japan and Germany.

The moderately positive evidence for industrial countries is a piece in a continuing but inconsistent and vague

pattern. There is also weak evidence that dropping small and poor countries delivers bigger results, and that the effects of the GATT were larger at the beginning of the sample when the institution was (even) more dominated by the industrial countries. Further, founding members of the GATT have had their trade grow more than later entrants. The last column of Table 8 contains dummy variables for one or both countries being GATT founders (in practice, contracting partners in 1948 or 1949). The coefficients for both variables are positive and significant, though again not overwhelmingly so. By way of contrast, for later entrants, the maximum number of years that the parties had both been in the GATT/WTO has a slight negative effect on trade, while the minimum number of years both countries had been members has essentially no effect on trade. Perhaps the GATT was the hand servant of its (mostly rich) creators? The evidence is weak, but it seems to be an angle worth pursuing.

any conclusions. For instance, adding an interaction between (the log of the product of real) GDP and the dummy for both countries being GATT/WTO members delivers a coefficient of .08 with a standard error of .01; but the coefficient on joint membership falls to -4.04. Since the sample average of GDP is 47.88, the net average effect on trade of joint GATT/WTO membership is (.08\*47.88)-4.04 =-.21, and results for other interactions are similar.

Throughout, I use the full set of gravity variables as both determinants of treatment assignation and as regressors

in the trade equation.

29 Indeed, the first stage shows that countries inside the GATT/WTO have significantly higher output.

<sup>&</sup>lt;sup>30</sup> I do the last by replacing the smallest five percent of the sample trade observations by zero (altering the threshold from 5% has no substantive effect).

Thus the long-run effects are around five times the tabulated coefficients.

<sup>&</sup>lt;sup>32</sup> I have substituted the *de facto* dates of GATT accession (listed inside the front cover of the GATT's *International* Trade, though I only have them from 1970 onwards) in place of actual GATT accession, without changing any results.

The data sources are: 1) The Polity IV Project on Political Regime Characteristic and Transitions, 1800-1999 available at http://www.bsos.umd.edu/ciddm/inscr/polity, and 2) Freedom House's Country Ratings from their Annual Survey of Freedom 1972-73 to 1999-00, available at http://www.freedomhouse.org/ratings/

<sup>&</sup>lt;sup>34</sup> By a factor of almost two! For instance, in Glick-Rose (2002), we have 426,792 trade observations but only 219,558 GDP observations.

The largest estimate of  $\gamma_1$  is in Table 8, but excludes all gravity controls by design. The remaining three are not significant at the .01 confidence level.  $^{37}$  One can also compute "meta-estimates" across the coefficient estimates. The meta-fixed effect estimate of  $\gamma_1$  is -

<sup>.01,</sup> while the random effect meta-estimate is .03 (the latter is insignificantly different from zero). By way of contrast, the meta-fixed and random estimates for  $\gamma_3$  are .38 and .63, both economically and statistically significant.

My estimates of  $\gamma_1$  and  $\gamma_2$  are highly correlated across experiments, and rarely of opposite sign.

Article I section (ii) of the IMF's *Articles of Agreement* states that its purpose is "To facilitate the expansion and balanced growth of international trade ..."

40 Country data is taken from http://www.imf.org/external/np/tre/tad/exfin1.cfm

Don't get over-excited. Over 88% of my observations record trade between two members of the Fund (and another 11% for trade between one Fund member and a non-member). Thus accounting more carefully for countries

outside the Fund would be important for those interested in this issue (especially given that the data set stems from the Fund!). Parenthetically, World Bank members must also be Fund members.